



This country profile should be read in conjunction with the "How to use the country profile" document which can be found at <u>unfpa.org/sowmy</u>

Map is an approximation of actual country borders.

Estimated population	2019	52,573,967
Women of reproductive age (aged 15-49)	2019	13,652,231
Adolescents (aged 10-19)	2019	12,493,627
Total fertility rate (births per woman)	2015-2020	3.52
Live births	2019	1,503,800
Pregnancies	2019	2,129,573
Adolescent birth rate (births per 1,000 women aged 15-19)	2014	96
Maternal mortality ratio (maternal deaths per 100,000 live births)	2017	342
Neonatal mortality rate (deaths within 28 days per 1,000 live births)	2018	20
Stillbirth rate (per 1,000 total births)	2019	20
Births attended by skilled health personnel (%)	2014	62%
Modern contraceptive prevalence rate (% using modern method)	2019	44%
Unmet need for family planning (% of women of reproductive age)	2019	12%
Caesarean section rate (% of live births)	2,009	9%
Coverage for 4+ antenatal care visits (% of live births)	2014	58%

Data sources: see "How to use the country profile" document.

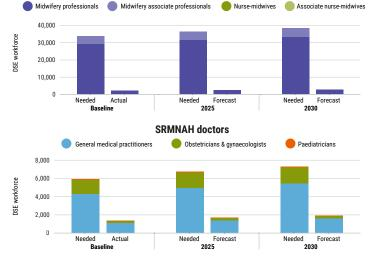
FULL SRMNAH WORKFORCE AVAILABILITY

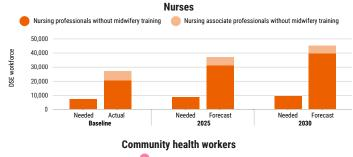
Occupation group	Year	Headcount (A)	Percentage of time on SRMNAH	Dedicated SRMNAH Equivalent (DSE) (A*B)	Grad Year	uates Number	Density per 10,000 population
Midwifery professionals	2016	2,092	100%	2,092	2015	136	0.4
Midwifery associate professionals	nr	nr	na	nr	nr	nr	nr
Midwives not further defined	nr	nr	na	nr	nr	nr	nr
Nursing professionals	2018	46,703		20,549	2017	7,120	8.9
with midwifery training	nr	nr	na	nr	nr	nr	nr
without midwifery training	2018	46,703	44%	20,549	2017	7,120	8.9
Nursing associate professionals	2018	13,198		6,599	nr	nr	2.5
with midwifery training	nr	nr	na	nr	nr	nr	nr
without midwifery training	2018	13,198	50%	6,599	nr	nr	2.5
Nurses not further defined	nr	nr	na	nr	nr	nr	nr
Community health workers	2018	58,079	10%	5,808	nr	nr	11
Paramedical practitioners	2018	21,942	30%	6,583	nr	nr	4.2
Medical assistants	nr	nr	na	nr	nr	nr	nr
General medical practitioners	2018	5,602	20%	1,120	2015	520	1.1
Obstetricians & gynaecologists	2018	400	50%	200	nr	nr	0.1
Paediatricians	2018	339	15%	51	nr	nr	0.1
Total SRMNAH workforce		148,355		43,002			28.2

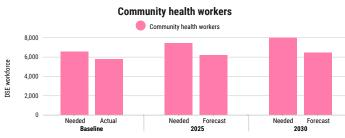
Source: National Health Workforce Accounts (NHWA) data platform, accessed Dec-2020, most recent available year.

Midwives and nurse-midwives

PROJECTIONS TO 2030, DEDICATED SRMNAH EQUIVALENT (DSE) WORKFORCE








Age distribution 55+ 15% 35-54 85% 85% 0% 20% 40% 60% 80% 100%

Source: National Health Workforce Accounts (NHWA) data platform, accessed Dec-2020, most recent available year.

Gender distribution



ENABLING ENVIRONMENT

Policy environment

National policy guideline that recommends midwife-led care for pregnancy and/or childbirth and/or postnatal period for mother only, or both mother and newborn? *	Mother & newborn	Childbirth Mother & newborn	Postnatal Mother & newborn
Number of midwives in leadership roles in national MoH / sub-national MoH / regulatory authorities	National MoH 1	Sub-national MoH 337	Regulatory authorities

Education

National policy / guideline on education of midwifery care providers based on ICM competencies? *		yes	
Midwifery education pathway	Direct entry	Post-nursing	Combined
(direct entry / post-nursing / combined)?	no	yes	no
Duration of direct entry / post-	Direct entry	Post-nursing	Combined
nursing / combined education programme (months)	na	36	na
% of midwifery educators who are midwives		15	

Regulation

Regulation			
National policy sets a competency framework for maternal and/or newborn care? *		yes	
National policy on regulation of midwifery care providers based on ICM competencies? *		yes	
Regulatory body for midwifery practice?		yes	
Is licensing compulsory prior to practise? / Is there periodic relicensing? / Is continuing	License compulsory	Periodic relicensing	Continuing development requirement
professional development a requirement for relicensing?	yes	yes	yes

Association

Is there a professional association specifically for midwives? Is there	Association specifically for midwives	Other association open to midwives
another professional association open to midwives?	yes	yes

Source: 2020 ICM survey, except those marked * which are from 2018-2019 WHO SRMNCAH policy survey

POTENTIAL TO MEET NEED AND DEMAND, 2019 AND 2030

Workforce time available

Potential to meet NEED =

Workforce time needed for universal coverage of essential SRMNAH interventions

SoWMy 2014§

SoWMy 2021

2030



Potential to meet **DEMAND** = Supply of health workers

Health workers system can support



§ or most recent regional SoWMy report: East & Southern Africa 2017 or Pacific States 2019

EXPLANATORY NOTES

There are 2 post-nursing midwife education programmes: (1) a 36-month Bachelor's programme in midwifery and (2) an 18-month programme to qualify as a Registered Nurse/Midwife.

Source: Additional information provided by national stakeholders during data collection and validation.