

# Côte d'Ivoire



This country profile should be read in conjunction with the "How to use the country profile" document which can be found at <u>unfpa.org/sowmy</u>

Map is an approximation of actual country borders.

| Estimated population  | 2019      | 25,716,554 |
|---|-----------|------------|
| Women of reproductive age (aged 15-49)                                | 2019      | 6,227,653  |
| Adolescents (aged 10-19)  | 2019      | 5,987,791  |
| Total fertility rate (births per woman)                               | 2015-2020 | 4.68       |
| Live births   | 2019      | 920,600    |
| Pregnancies   | 2019      | 1,231,067  |
| Adolescent birth rate (births per 1,000 women aged 15-19)             | 2015      | 123.3      |
| Maternal mortality ratio (maternal deaths per 100,000 live births)    | 2017      | 617        |
| Neonatal mortality rate (deaths within 28 days per 1,000 live births) | 2018      | 34         |
| Stillbirth rate (per 1,000 total births)                              | 2019      | 23         |
| Births attended by skilled health personnel (%)                       | 2016      | 74%        |
| Modern contraceptive prevalence rate (% using modern method)          | 2019      | 22%        |
| Unmet need for family planning (% of women of reproductive age)       | 2019      | 21%        |
| Caesarean section rate (% of live births)                             | 2014-2016 | 3%         |
| Coverage for 4+ antenatal care visits (% of live births)              | 2016      | 51%        |

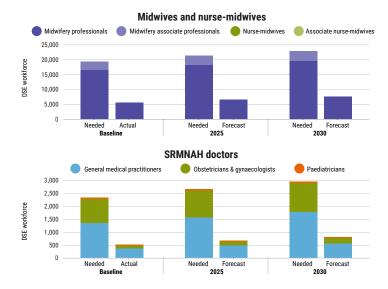
Data sources: see "How to use the country profile" document.

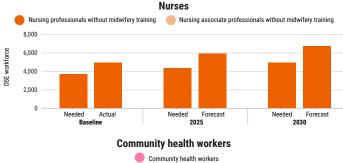
# FULL SRMNAH WORKFORCE AVAILABILITY

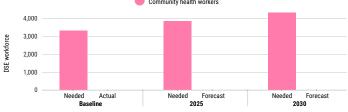
| • ···                             | v    | Headcount | Percentage of time on SRMNAH | Dedicated SRMNAH<br>Equivalent (DSE) |      | uates  | Density per       |
|-----------------------------------|------|-----------|------------------------------|--------------------------------------|------|--------|-------------------|
| Occupation group                  | Year | (A)       | (B)                          | (A*B)                                | Year | Number | 10,000 population |
| Midwifery professionals           | 2019 | 5,601     | 100%                         | 5,601                                | nr   | nr     | 2.2               |
| Midwifery associate professionals | nr   | nr        | na                           | nr                                   | nr   | nr     | nr                |
| Midwives not further defined      | nr   | nr        | na                           | nr                                   | nr   | nr     | nr                |
| Nursing professionals             | 2019 | 11,259    |                              | 4,954                                | nr   | nr     | 4.4               |
| with midwifery training           | nr   | nr        | na                           | nr                                   | nr   | nr     | nr                |
| without midwifery training        | 2019 | 11,259    | 44%                          | 4,954                                | nr   | nr     | 4.4               |
| Nursing associate professionals   | nr   | nr        |                              | nr                                   | nr   | nr     | nr                |
| with midwifery training           | nr   | nr        | na                           | nr                                   | nr   | nr     | nr                |
| without midwifery training        | nr   | nr        | na                           | nr                                   | nr   | nr     | nr                |
| Nurses not further defined        | nr   | nr        | na                           | nr                                   | nr   | nr     | nr                |
| Community health workers          | nr   | nr        | na                           | nr                                   | nr   | nr     | nr                |
| Paramedical practitioners         | nr   | nr        | na                           | nr                                   | nr   | nr     | nr                |
| Medical assistants                | nr   | nr        | na                           | nr                                   | nr   | nr     | nr                |
| General medical practitioners     | nr   | nr        | na                           | nr                                   | nr   | nr     | nr                |
| Obstetricians & gynaecologists    | 2014 | 238       | 50%                          | 119                                  | nr   | nr     | 0.1               |
| Paediatricians                    | nr   | nr        | na                           | nr                                   | nr   | nr     | nr                |
| Total SRMNAH workforce            |      | 17,098    |                              | 10,674                               |      |        | 6.6               |

Source: National Health Workforce Accounts (NHWA) data platform, accessed Dec-2020, most recent available year.

# **PROJECTIONS TO 2030, DEDICATED SRMNAH EQUIVALENT (DSE) WORKFORCE**

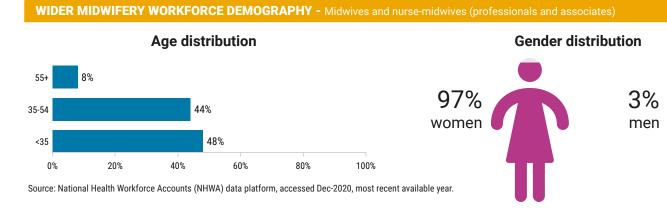






Source: SoWMy analysis, using NHWA data platform, accessed Dec-2020

# Côte d'Ivoire



#### **ENABLING ENVIRONMENT**

# **Policy environment**

| Policy environment  |  |                                      |   |
|---|--|--------------------------------------|---|
| National policy guideline that<br>recommends midwife-led care for<br>pregnancy and/or childbirth and/or<br>postnatal period for mother only, or<br>both mother and newborn? * | Pregnancy<br>Mother<br>only  | Childbirth<br>Mother<br>only         | Postnatal<br>Mother<br>only                           |
| Number of midwives in leadership<br>roles in national MoH / sub-national<br>MoH / regulatory authorities  | National<br>MoH<br><b>7</b>  | Sub-national<br>MoH<br><b>O</b>      | Regulatory<br>authorities<br>11                       |
| Education   |  |                                      |   |
| National policy / guideline on<br>education of midwifery care<br>providers based on ICM<br>competencies? *  |  | yes                                  |   |
| Midwifery education pathway<br>(direct entry / post-nursing /<br>combined)?   | Direct entry<br><b>yes</b>   | Post-nursing<br><b>NO</b>            | Combined<br><b>NO</b>                                 |
| Duration of direct entry / post-<br>nursing / combined education<br>programme (months)  | Direct entry<br><b>36</b>  | Post-nursing<br><b>na</b>            | Combined<br>na  |
| % of midwifery educators who<br>are midwives  | 40   |                                      |   |
| Regulation  |  |                                      |   |
| National policy sets a competency<br>framework for maternal and/or<br>newborn care? *   |  | yes                                  |   |
| National policy on regulation of<br>nidwifery care providers based on<br>CM competencies? *   | yes  |                                      |   |
| Regulatory body for<br>midwifery practice?  |  | yes                                  |   |
| Is licensing compulsory prior to<br>practise? / Is there periodic<br>relicensing? / Is continuing<br>professional development a<br>requirement for relicensing?               | License<br>compulsory<br><b>NO</b>                                       | Periodic<br>relicensing<br><b>na</b> | Continuing<br>development<br>requirement<br><b>NA</b> |
| Association   |  |                                      |   |
| Is there a professional association specifically for midwives? Is there   | Association specifically Other association for midwives open to midwives |                                      |   |

Source: 2020 ICM survey, except those marked  $\star$  which are from 2018-2019 WHO SRMNCAH policy survey

POTENTIAL TO MEET NEED AND DEMAND, 2019 AND 2030

| Potential to meet <b>NEED =</b> | Workforce time available<br>Workforce time needed for<br>universal coverage of essential<br>SRMNAH interventions |                 |  |
|---------------------------------|--|-----------------|--|
| SoWMy 2014 <sup>§</sup>         | SoWMy 2021   | 2030            |  |
|                                 |  |                 |  |
| <b>&lt;</b> >                   | <b>&lt;&gt;</b>  | <b>&lt;&gt;</b> |  |
| 48%                             | 39%  | 43%             |  |
| Potential to meet <b>DEMANI</b> | Supply of he   | alth workers    |  |
|                                 | Health workers system can support  |                 |  |
|                                 | 2030 su<br>moderate<br>capacity t  | ly below        |  |

§ or most recent regional SoWMy report: East & Southern Africa 2017 or Pacific States 2019

# **EXPLANATORY NOTES**

The first cohort of Masters-level midwives will graduate in 2021.

Source: Additional information provided by national stakeholders during data collection and validation.

open to midwives?

another professional association

yes

yes