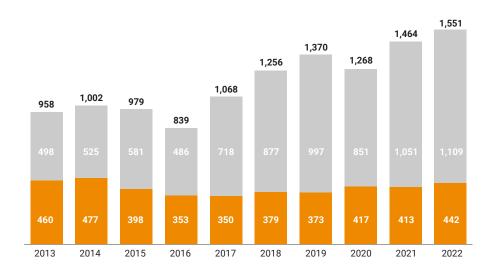
Core and Non-Core Contributions 2013-2022

MILLIONS OF US\$

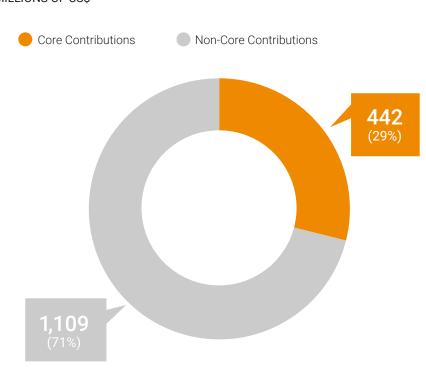


Non-Core Contributions



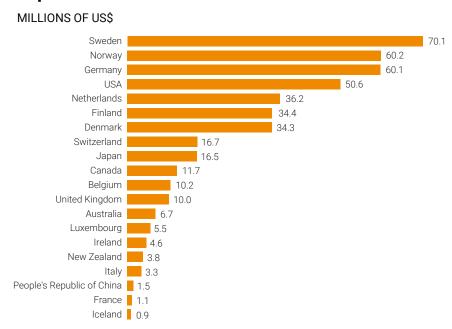
2022 Core and Non-Core Contributions

MILLIONS OF US\$

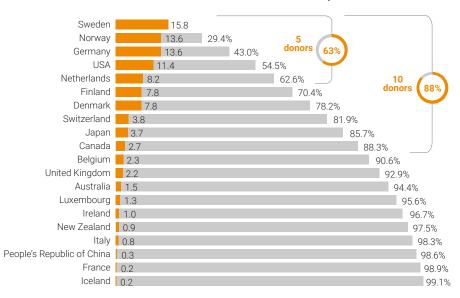




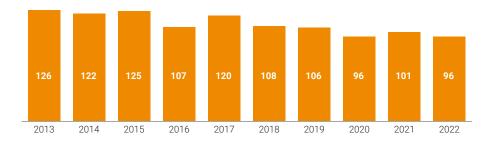
Top 20 Donor Contributions to Core Resources



Cumulative Percentage Share of Top 20 Donor Contributions to Total Core Resources: \$442 million



Number of Donor Governments That Have Contributed to UNFPA's Core Resources



Top 20 Donor Contributions to Non-Core Resources MILLIONS OF US\$ UN Transfers¹ **United Kingdom** 61.0 49.3 41.3 37.9 37.9 35.0 **Top 20 Donor Combined Core and Non-Core Contributions** MILLIONS OF US\$ UN Transfers¹ 184.8 121.9 United Kingdom 85.5 82.1 78.6 Canada 72.8 72.3 43.4 Democratic Republic of Congo Bill & Melinda Gates Foundation Join UNFPA's coalition of Republic of Korea 15.3 core contributors supporting **UNFPA** would like to thank its funding rights and choices for all partners for their support in 2022. Thanks to you, UNFPA was able to expand rights and choices for **2023 Core Resources Mobilization** all and reach the most vulnerable women, girls and young people across the world. Together we made great strides towards zero unmet need for family planning, zero preventable maternal deaths, and zero gender-based violence and harmful practices. 1. Includes all funds received from joint funding mechanisms (joint programmes and multi-donor trust funds) as well as bilateral transfers from the United Nations organizations. See the results achieved with our donors' Effective 1 January 2022, UNFPA adopted a new revenue recognition policy; however, for the purposes of this brochure information is presented based on previous policy to allow comparability of information across different years. contributions in 2022 at unfpa.org/data/results.