

Structured Financing Dialogue – Presentation to the Executive Board, by Arthur Erken, Director, Division Communication & Strategic Partnership, 30 May 2018



UNFPA's
PROPOSAL
TO ENHANCE
STRUCTURED
FINANCING
DIALOGUES



UNFPA Main Funding Challenges – A Recap

Core resources

- ✓ Downward trend in core-funding
- ✓ Narrow base of large core contributors with only 10 donors contributing to 90% of 2017 revenue > vulnerability to decrease or defunding;
- ✓ Stagnant core contributions from programme countries and non-OECD DAC donors: only
 1.3 % of UNFPA total core resources;
- ✓ Only 1/3 of donors provide multi year core-funding
- ✓ Majority of payments of core commitments occur late in the year > planning & implementation challenges;

Non-core resources

- ✓ Some partners unwilling to include eligible direct costs or to comply with cost-recovery rate > cross-subsidization & further erosion of core-resources.
- ✓ High volatility of non-core resources
- ✓ Highly fragmented sources of funding

Ambition and Key Features of the Dialogues

- ✓ Help align resources to needs of countries
- ✓ Keep member states engaged and informed throughout the year.
- ✓ Discuss and find solutions to challenges, funding gaps etc.
- ✓ Consolidate UNFPA funding architecture: addressing fragmentation of resources and enhancing quality funding
- ✓ Visibility, Tracking and Reporting on resources and results
- ✓ A platform for MSs to express their views, share best practices and locally tested solutions for additional resource mobilization, including domestic resources and new partnerships > More impact on the ground
- > Advance the concept of a "Funding Compact" between UNFPA and member states (while UN reform's contours are better defined)
- > "Co-Champions" (One Donor and One Program country)

Funding Compact between UNFPA & member states

UNFPA commits to:

-Excellence in programming
-Transparency in financing
-Accountability in
management & reporting
-Visibility & Recognition
-Alignment of funding
architecture to the SP

Structured Financing Dialogues

Mutual Commitment between UNFPA and Member States

Member States commit to:

-Adequate & predictable levels of Funding for the implementation of the SP 2018-21

-Help support the operationalization of the funding architecture

TARGETS 2018-21

- From 120 to 150 core-contributors
- From 1.5% to 5-10% of non- OECD/DAC & Programme countries
 - Maintaining or surpassing \$ 350 M. / year
 - Increasing multi-year contributions
 - Operationalizing the funding architecture

What do we want to achieve in 2018 & beyond?

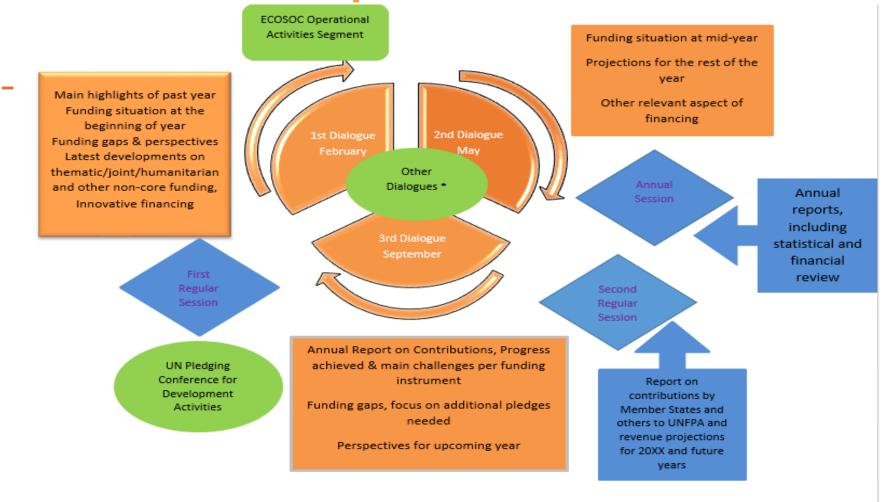
For core-resources

- ➤ Maintaining or surpassing the level of 350 M. throughout the entire cycle of the Strategic Plan > but it will be a challenge, and we need all MSs involved, including program countries to pro-actively advocate for and invest in their own development: YOU ARE UNFPA's SHAREHOLDERS!
- > Increasing the number of donors committing to multi-year contributions
- ➤ Increasing the number of core donors from 120 to 150
- \triangleright Increasing the % from non-OECD DAC & pg countries from 1.3 % to 5-10%
- Additional core mobilized will be invested in programmes

For non-core & thematic funding

Optimized and fully aligned funding streams to support the achievement of the UNFPA's transformative results (funding architecture operationalized)

UNFPA Draft Proposal to enhance SFDs



^{*}To be further defined depending on circumstances, decisions of the Executive Board and directions of the broader UN reform.



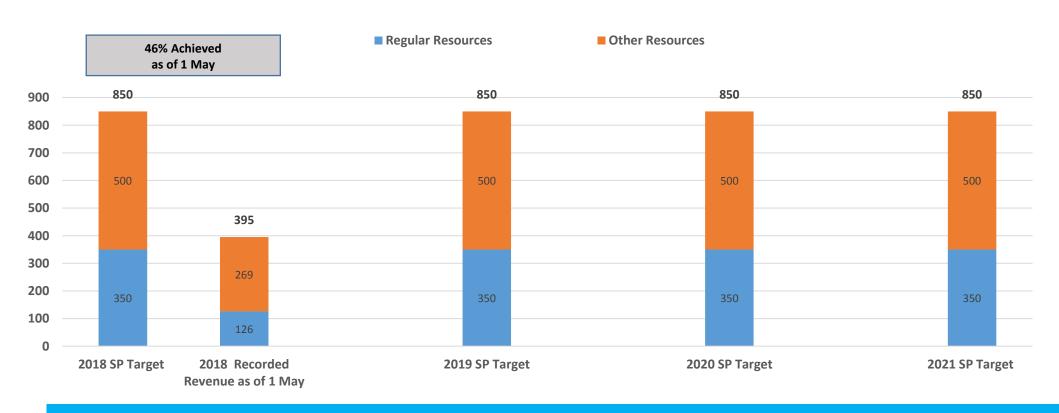
UNDP/UNFPA/UNOPS Executive Board related matters





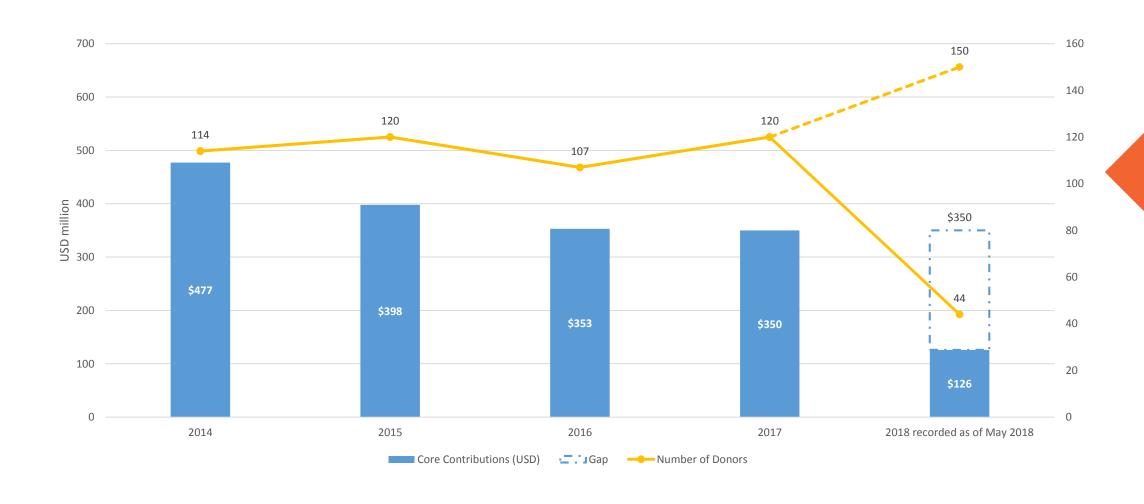
2018-2021 Targets and 2018 Revenue as of 1 May 2018 (in USD)





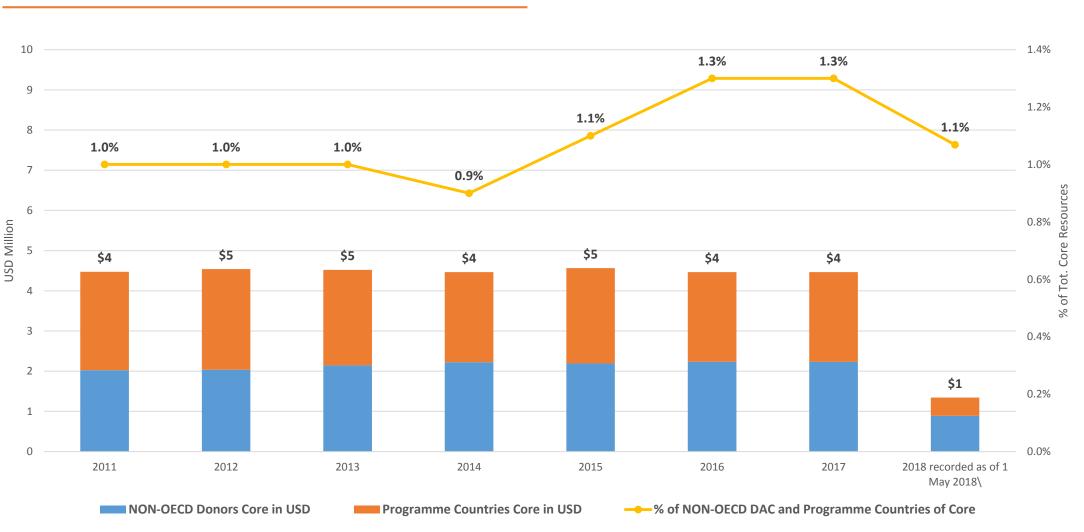
SP 2018-2021

Core Funding Overview – All Donors



Programme Countries & NON-OECD Donors to Core Resources Trends 2011-2018





What Core-Resources pay for ?

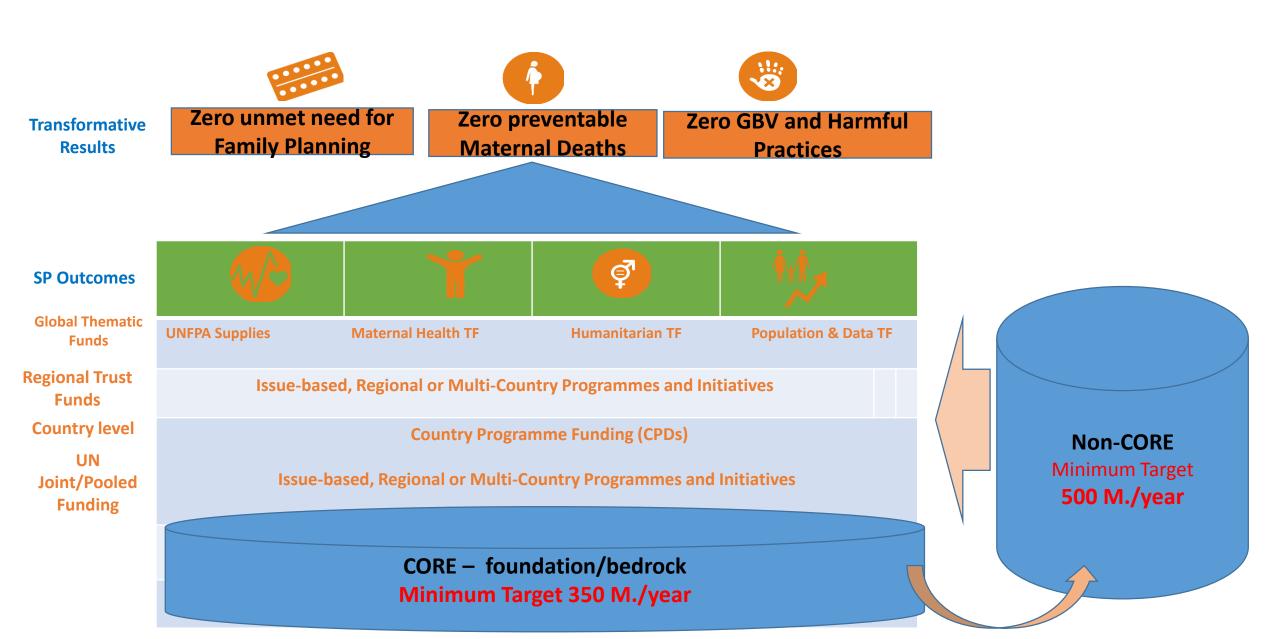
The Paper was developed to:

- √ respond to member states request
- ✓ provide more clarity about the budget: which functions are paid by coreresources, in what proportion, and where they are performed (country, regional or HQ)
- ✓ illustrate the unique value of core resources and the complementarity between funding sources
- ✓ encourage all Member states to contribute to the bedrock of UNFPA, becoming UNFPA's active stakeholders



Strong Case for Core Resources

UNFPA Funding Architecture and Thematic/Trust Funds



UNFPA Supplies

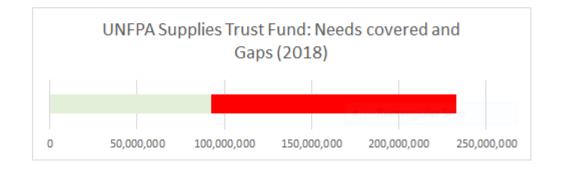
UNFPA Supplies







UNFPA Supplies				
Years	2018	2019	2020	Total
Estimated Annual Needs	233,000,000	252,000,000	273,000,000	758,000,000
Signed agreements	92,146,387	56,972,738	6,664,226	155,783,351
	140,853,613	195,027,262	266,335,774	602,216,649
Gap (amount and percentage)	60.4%	77.3%	97.5%	79.4%



UNFPA MATERNAL HEALTH TRUST FUND

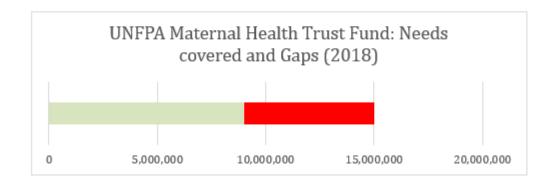
Maternal Health Trust Fund







Maternal Health Trust Fu	ınd - Phase III (20)18-2022)				
Years	2018	2019	2020	2021	2022	Total
Programmatic Needs	15,000,000	33,000,000	36,000,000	36,000,000	30,000,000	150,000,000
Signed agreements / Expected Commitments	9,000,000	10,00,000	10,000,000	10,000,000	10,000,000	49,000,000
Gap (amount and percentage)	6,000,000 40%	23,000,000 70%	26,000,000 72%	26,000,000 72%	20,000,000 66%	101,000,000 67%

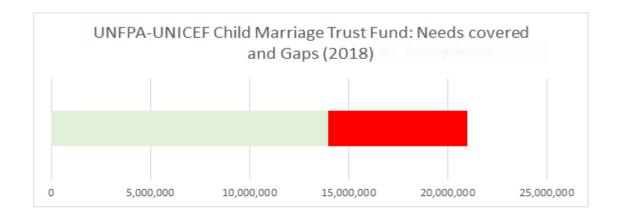


UNFPA/UNICEF GLOBAL PROGRAMME - CHILD MARRIAGE

UNFPA-UNICEF Global Programme to accelerate Action to End Child Marriage



UNFPA-UNICEF Global Programme to accelerate Action to End Child Marriage					
Years	2018	2019	2020	2021	Total
Estimated Annual Needs	21,000,000	21,000,000	21,000,000	21,000,000	63,000,000
Signed agreements/expected commitments	14,000,000	8,000,000	0	0	22,000,000
	7,000,000	13,000,000	21,000,000	21,000,000	41,000,000
Gap (amount and percentage)	33.3%	61.9%	100%	100%	65%



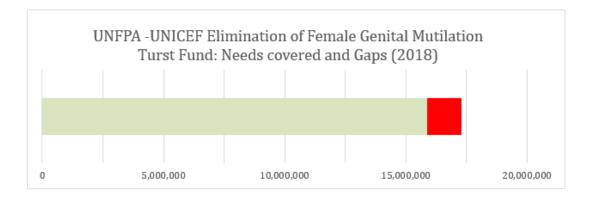
UNFPA/UNICEF JOINT PROGRAMME - FGM

UNFPA-UNICEF Joint Programme on Elimination of Female Genital Mutilation: Accelerating Change





UNFPA-UNICEF Joint Programme on Elimination of Female Genital Mutilation					
Years	2018	2019	2020	2021	Total
Estimated Annual Needs	17,260,505	18,535,859	19,938,747	21,481,925	77,217,036
Signed agreements / Expected commitments	15,875,807	8,219,474	3,219,474	3,219,474	30,534,230
Gap (amount and percentage)	1,384,698 8%	10,316,385 55.6%	16,719,273 83.8%	18,262,451 85%	46,682,806 60.4%



UNFPA HUMANITARIAN THEMATIC FUND



UNFPA Humanitarian Activities and New Humanitarian Action Thematic Fund (To be launched in June 2018)



Year 2018	
Estimated Needs (Humanitarian Requirements)	463,200,000
Expected humanitarian revenue	231,000,000
Gap Amount	232,200,000
Gap percentage	50.0%
Humanitarian Thematic Fund (Target year 1)	50,000,000

- ✓ Responding to UNFPA's annual global appeals
- ✓ Flexible and multi-year funding
- ✓ Response, Preparedness, Humanitarian-Development Nexus
- √ 3 main programmatic areas: SRHR, GBV, humanitarian data

UNFPA POPULATION & DATA THEMATIC FUND

UNDER DEVELOPMENT – TO BE LAUNCHED SOON...





The new fund will focus on:

- ✓ Data for development, including census and civil registration
- ✓ Tracking progress on the SDGs and ICPD
- ✓ Demographic Dividend(s)
- √ Humanitarian data (migration)

IMPROVED FUNDING FOR COUNTRY PROGRAMMES

Moving towards CPDs as Resource Mobilization Instruments

- Example of Somalia and Ethiopia's CPDs supported by Sweden and Finland
- Potential to scale-up this approach

Increasing partnerships with IFIs:

- World Bank
- Islamic Development Bank
- Inter-American Development Bank
- Caribbean Development Bank

Increased efforts to promote blended finance & Domestic RM





Discussion



Questions?

Suggestions for upcoming sessions

Next steps

